## **CONFORT RECTANGLE SUSPENSION**

### D41042-

base number Finish Options

1. To build a product code in our configurator select the specify button on the base model # product page

2. To build a manual product code on this datasheet choose from the options listed below in blue font and add the suffix to the base model #

### GENERAL

Series: Confort
Subseries: Confort Rectangle
Brand: Icone
Division: Design
Mounting Type: Suspension
Mounting Location: Ceiling
Subcategory: Pendant
PHYSICAL
Shape: Rectangle
Length (mm): 970
Length (in): 38 <sup>3</sup> / <sub>16</sub>
Width (mm): 200
Width (in): 7 $\frac{7}{8}$
Max. Overall Height (mm): 1500
Max. Overall Height (in): 59 $\frac{1}{16}$
Light Distribution: Direct / Indirect
Fixture Finish: WAM / WAN / WGF / WCL / WPW / BKA / BAN / BGL / BCL / BPW
Fixture Material: Aluminum
ELECTRICAL
Lamp Type: LED
Total Output Wattage (W): 60.5
Dimming: Electronic Low Voltage Dimming
Input Voltage (V): 120Vac Direct Line
LED
Number of LEDs: 9+1
Color Temperature (°K): 3000
Nominal Lumen (lm): Dir 3150 / Ind 1700
CRI: >90 CRI
Lamp Life (hrs): 50000
OPTICAL

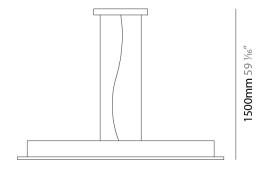
#### RATINGS AND CERTIFICATIONS

Certified By: Certified for North American Standards	
IP rating: IP20	




PROJECT		
ТҮРЕ		
SPECIFIER		
QUANTITY		
DATE		





#### 970mm 38 3/16"



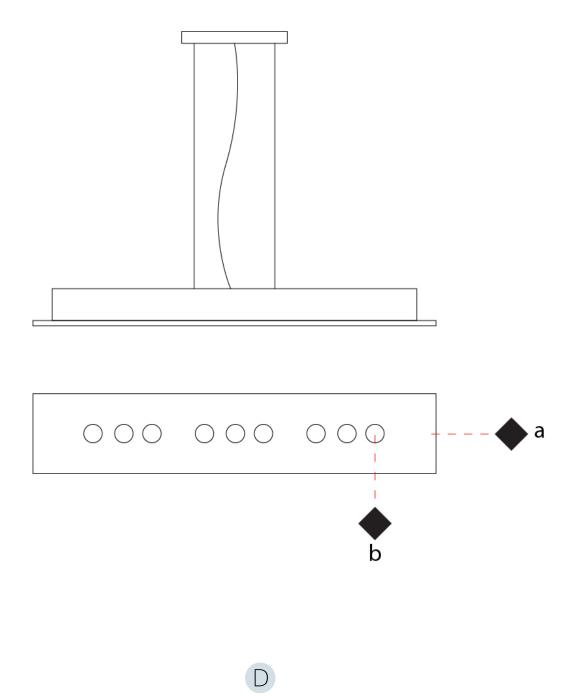
Zaneen Group Inc. © 2024, T 1800-388-3382, F 416-247-9319, www.zaneen.com

Available for International specifications by adding 'INT' at the end of the existing Model #. For assistance on 'custom' specifications, contact zteam@zaneen.com.

## **CONFORT RECTANGLE SUSPENSION**

D41042-

PROJECT



Zaneen Group Inc. © 2024, T 1800-388-3382, F 416-247-9319, www.zaneen.com

## **CONFORT RECTANGLE SUSPENSION**

### D41045-

base number Finish Options

1. To build a product code in our configurator select the specify button on the base model # product page

2. To build a manual product code on this datasheet choose from the options listed below in blue font and add the suffix to the base model #

### GENERAL

Series: Confort
Subseries: Confort Rectangle
Brand: Icone
Division: Design
Mounting Type: Suspension
Mounting Location: Ceiling
Subcategory: Pendant
PHYSICAL
Shape: Rectangle
Length (mm): 970
Length (in): 38 <sup>3</sup> / <sub>16</sub>
Width (mm): 200
Width (in): 7 <sup>7</sup> / <sub>8</sub>
Max. Overall Height (mm): 1500
Max. Overall Height (in): 59 1/16
Light Distribution: Direct / Indirect
Fixture Finish: WAM / WAN / WGF / WCL / WPW / BKA / BAN / BGL / BCL / BPW
Fixture Material: Aluminum
ELECTRICAL
Lamp Type: LED
Total Output Wattage (W): 40.5
Dimming: Electronic Low Voltage Dimming
Input Voltage (V): 120Vac Direct Line
LED
Number of LEDs: 8
Color Temperature (°K): 3000
Nominal Lumen (lm): 3150
CRI: >90 CRI
Lamp Life (hrs): 50000
OPTICAL

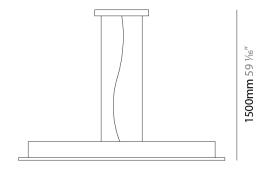
#### RATINGS AND CERTIFICATIONS

Certified By: Certified for North American Standards	
IP rating: IP20	



PROJECT		
ТҮРЕ		
SPECIFIER		
QUANTITY		
DATE		





#### 970mm 38 3/16"



Zaneen Group Inc. © 2024, T 1800-388-3382, F 416-247-9319, www.zaneen.com

Available for International specifications by adding 'INT' at the end of the existing Model #. For assistance on 'custom' specifications, contact zteam@zaneen.com.

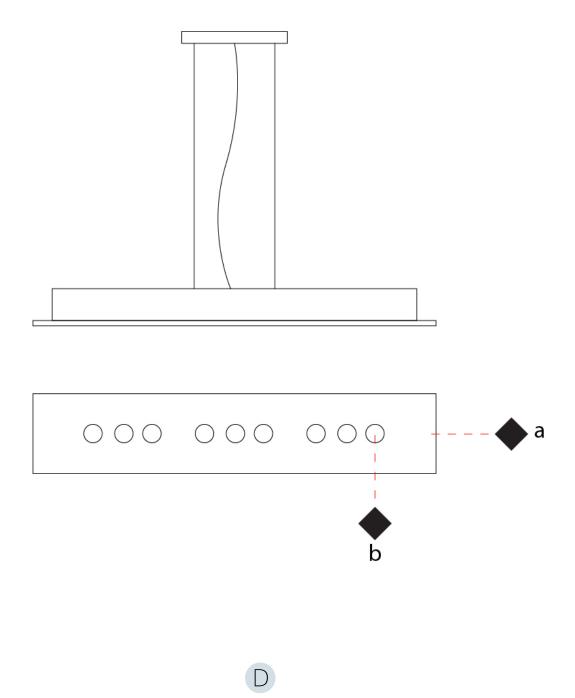
In a constant effort to supply the best product, we reserve the right to change specifications or materials without notice. The most recent specification sheets are found at zaneen.com

Page 3/12

## **CONFORT RECTANGLE SUSPENSION**

D41045-

PROJECT



Zaneen Group Inc. © 2024, T 1800-388-3382, F 416-247-9319, www.zaneen.com

## **CONFORT RECTANGLE SURFACE**

### D42056-

base number Finish Options

1.To build a product code in our configurator select the specify button on the base model # product page

2. To build a manual product code on this datasheet choose from the options listed below in blue font and add the suffix to the base model #

### GENERAL

Series: Confort
Subseries: Confort Rectangle
Brand: Icone
Division: Design
Mounting Type: Surface
Mounting Location: Ceiling
Subcategory: Ambient
PHYSICAL
Shape: Rectangle
Length (mm): 970
Length (in): 38 <sup>3</sup> / <sub>16</sub>
Width (mm): 200
Width (in): 7 <sup>7</sup> / <sub>8</sub>
Light Distribution: Direct
Fixture Finish: WAM / WAN / WGF / WCL / WPW / BKA / BAN / BGL / BCL /
BPW
Fixture Material: Aluminum
ELECTRICAL
Lamp Type: LED
Total Output Wattage (W): 13.5
Dimming: Electronic Low Voltage Dimming
Input Voltage (V): 120Vac Direct Line
LED
Number of LEDs: 3
Color Temperature (°K): 3000
Nominal Lumen (lm): 1050
CRI: >90 CRI
Lamp Life (hrs): 50000
OPTICAL

#### RATINGS AND CERTIFICATIONS

Certified By: Certified for North American Standards
IP rating: IP20

ТҮРЕ			
SPECIFIER			
QUANTITY			
DATE			





460mm 18 <sup>1</sup>/8″



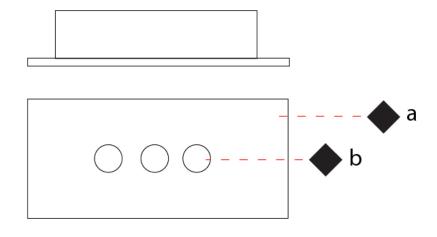
Zaneen Group Inc. © 2024, T 1800-388-3382, F 416-247-9319, www.zaneen.com

Available for International specifications by adding 'INT' at the end of the existing Model #. For assistance on 'custom' specifications, contact zteam@zaneen.com.

## **CONFORT RECTANGLE SURFACE**

D42056-

PROJECT			
TYPE			
SPECIFIER			
QUANTITY			
DATE			



Zaneen Group Inc. © 2024, T 1800-388-3382, F 416-247-9319, www.zaneen.com

Available for International specifications by adding 'INT' at the end of the existing Model #. For assistance on 'custom' specifications, contact zteam@zaneen.com. In a constant effort to supply the best product, we reserve the right to change specifications or materials without notice. The most recent specification sheets are found at zaneen.com Page 6/12

# **ZANEEN**<sub>®</sub>

## **CONFORT RECTANGLE SURFACE**

### D42058-

base number Finish Options

1. To build a product code in our configurator select the specify button on the base model # product page

2. To build a manual product code on this datasheet choose from the options listed below in blue font and add the suffix to the base model #

#### GENERAL


Series: Confort
Subseries: Confort Rectangle
Brand: Icone
Division: Design
Mounting Type: Surface
Mounting Location: Ceiling
Subcategory: Ambient
PHYSICAL
Shape: Rectangle
Length (mm): 710
Length (in): 27 <sup>15</sup> / <sub>16</sub>
Width (mm): 200
Width (in): 7 $\frac{7}{8}$
Height (mm): 450
Height (in): 1 <sup>3</sup> / <sub>4</sub>
Light Distribution: Direct
Fixture Finish: WAM / WAN / WGF / WCL / WPW / BKA / BAN / BGL / BCL / BPW
Fixture Material: Aluminum
ELECTRICAL
Lamp Type: LED
Total Output Wattage (W): 27
Dimming: Electronic Low Voltage Dimming
Input Voltage (V): 120Vac Direct Line
LED
Number of LEDs: 6
Color Temperature (°K): 3000
Nominal Lumen (lm): 2100
CRI: >90 CRI
Lamp Life (hrs): 50000
OPTICAL


#### **RATINGS AND CERTIFICATIONS**

Certified By: Certified for North American Standards	
IP rating: IP20	

	 1 3/4"
	 mm
	4
710mm 27 <sup>15</sup> /16″	







Available for International specifications by adding 'INT' at the end of the existing Model #. For assistance on 'custom' specifications, contact zteam@zaneen.com.

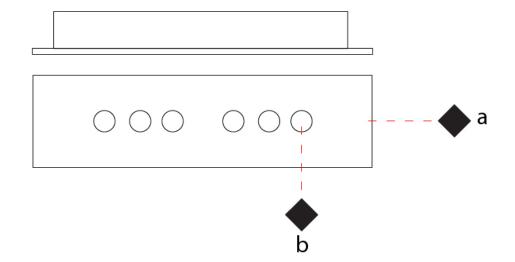
In a constant effort to supply the best product, we reserve the right to change specifications or materials without notice. The most recent specification sheets are found at zaneen.com

200mm 7 7/8"

## **CONFORT RECTANGLE SURFACE**

D42058-

ТҮРЕ		
SPECIFIER		
QUANTITY		
DATE		



Zaneen Group Inc. © 2024, T 1800-388-3382, F 416-247-9319, www.zaneen.com

Available for International specifications by adding 'INT' at the end of the existing Model #. For assistance on 'custom' specifications, contact zteam@zaneen.com.

# **ZANEEN**<sub>®</sub>

## **CONFORT RECTANGLE SURFACE**

### D42060-

base number Finish Options

1.To build a product code in our configurator select the specify button on the base model # product page

2. To build a manual product code on this datasheet choose from the options listed below in blue font and add the suffix to the base model #

#### GENERAL

Series: Confort
Subseries: Confort Rectangle
Brand: Icone
Division: Design
Mounting Type: Surface
Mounting Location: Ceiling
Subcategory: Ambient
PHYSICAL
Shape: Rectangle
Length (mm): 970
Length (in): 38 $\frac{3}{16}$
Width (mm): 200
Width (in): 7 <sup>7</sup> / <sub>8</sub>
Light Distribution: Direct
Fixture Finish: WAM / WAN / WGF / WCL / WPW / BKA / BAN / BGL / BCL / BPW
Fixture Material: Aluminum
ELECTRICAL
Lamp Type: LED
Total Output Wattage (W): 40.5
Dimming: Electronic Low Voltage Dimming
Input Voltage (V): 120Vac Direct Line
LED
Number of LEDs: 9
Color Temperature (°K): 3000
Nominal Lumen (lm): 3150
CRI: >90 CRI
Lamp Life (hrs): 50000
OPTICAL

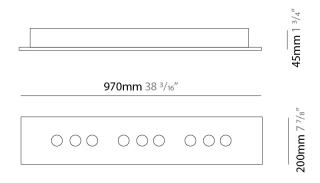
### RATINGS AND CERTIFICATIONS

Certified By: Certified for North American Standards

IP rating: IP20

PROJECT				
ТҮРЕ	-			
SPECIFIER				
QUANTITY				
DATE				





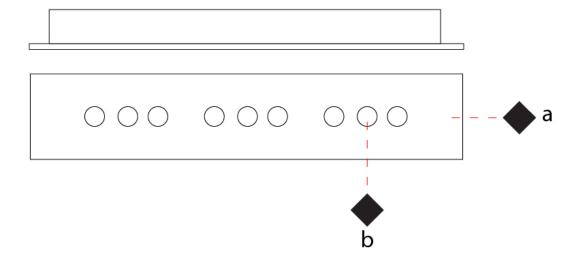
Zaneen Group Inc. © 2024, T 1800-388-3382, F 416-247-9319, www.zaneen.com

Available for International specifications by adding 'INT' at the end of the existing Model #. For assistance on 'custom' specifications, contact zteam@zaneen.com.

## **CONFORT RECTANGLE SURFACE**

D42060-

DATE			
QUANTITY			
SPECIFIER			
TYPE			
PROJECT			






## CONFORT

PROJECT

FROJECT				
ТҮРЕ				
SPECIFIER				
QUANTITY				
DATE				
	-			

#### **Fixture Finish**



Digital: Not all screens are calibrated the same, and therefore, colors will appear differently between screens. Physical: When texture is involved, there will be variations in color, character and tone within a product series and between product families.

### CONFORT

LEGEND

PROJECT

TYPE

SPECIFIER QUANTITY

DATE

warm dim / natural dimming LED

color rendering index

lumen (luminous flux)

color temperature

fixture with natural vivid LED (upon request)

#### Special LED (upon request) RGB, RGBW, tunable, gold+, meat+, art+, fashion+ 1 ▼ pivotable floor-mounted 1 rotating wall and ceiling: recessed and surface mounted 0 0 Œ illuminate tilted Î ceiling-mounted and wall-mounted rechargeable battery powered Ţ -> wall-mounted color of suspension cable Y omni-directional light distribution 1 length of suspension cable CRI reflector degree selection direct light distribution °K) direct/indirect light distribution s super spot (LM) indirect light distribution lens

indirect light distribution	$\overline{\mathbf{A}}$	lens	LM	efficacy (lumens per watt)
asymmetric light distribution	8	lens pack	UGR	Unified Glare Rating (UGR) range from 5-40
aura light distribution	0	shine ring	€¢∘	marine grade (AISI 316 stainless steel)
round wall or ceiling cut-out	$\odot$	integrated shine ring with diffuser	۲	walk on
square wall or ceiling cut-out	Ċ	free individual colors 01-29	۲	drive on
the supplied jig specifies the cutout dimensions	Ċ	individual colors: 00 (free of charge), 01-25 (extra charge)	<b>B</b> sc	Dark Sky Compliance
minimum distance (meters) lamp - object	۲	luminaire part to be colored (F1)	Ġ	Americans with Disabilities Act (less than 4" off the wall located between 27"-84" from floor)
recessed depth		luminaire part to be colored (F2)		lamp protected against explosion
ceiling thickness in mm		luminaire part to be colored (F3)		blown glass using traditional methods by master glass blower
ceiling thickness selection		luminaire part to be colored (F4)	ۥ	acoustic material
dimmable DP (phase), DV (0-10V), DD (dali), DS (step-dim)		luminaire part to be colored (F5)		protection class I, protection insulation
included or excluded LED driver/transformer/ control gear		color of 3-circuit adaptor		protection class II, protection insulation
separately switchable	$\odot$	indirect diffuser	Ì	ETL Certified to UL and CSA Standards
sensor	D	direct diffuser	c (H) us	UL Certified to UL and CSA Standards
remote control	$\odot$	ball-proof (upon request)	۹.	CSA Certified to UL and CSA Standards
available upon request	U	accessory	2	Certified for North American Standards
	asymmetric light distribution aura light distribution round wall or ceiling cut-out square wall or ceiling cut-out the supplied jig specifies the cutout dimensions minimum distance (meters) lamp - object recessed depth ceiling thickness in mm ceiling thickness selection dimmable DP (phase), DV (0-10V), DD (dali), DS (step-dim) included or excluded LED driver/transformer/ control gear separately switchable sensor remote control	asymmetric light distribution $\textcircled{O}$ aura light distribution $\textcircled{O}$ round wall or ceiling cut-out $\textcircled{O}$ square wall or ceiling cut-out $\textcircled{O}$ the supplied jig specifies the cutout dimensions $\textcircled{O}$ minimum distance (meters) lamp - object $\clubsuit$ recessed depth $\textcircled{O}$ ceiling thickness in mm $\textcircled{O}$ ceiling thickness selection $\fbox{O}$ dimmable DP (phase), DV (0-10V), DD (dali), DS $\fbox{O}$ included or excluded LED driver/transformer/ control gear $\textcircled{O}$ separately switchable $\vcenter{O}$	asymmetric light distribution       Image: spack         aura light distribution       integrated shine ring         round wall or ceiling cut-out       integrated shine ring with diffuser         square wall or ceiling cut-out       free individual colors 01-29         the supplied jig specifies the cutout dimensions       individual colors: 00 (free of charge), 01-25 (extra charge)         minimum distance (meters) lamp - object       Iuminaire part to be colored (F1)         recessed depth       Iuminaire part to be colored (F2)         ceiling thickness in mm       Iuminaire part to be colored (F3)         ceiling thickness selection       Iuminaire part to be colored (F4)         dimmable DP (phase), DV (0-10V), DD (dali), DS       Iuminaire part to be colored (F5)         included or excluded LED driver/transformer/       color of 3-circuit adaptor         separately switchable       indirect diffuser         sensor       indirect diffuser         remote control       io	asymmetric light distribution       Iens pack         aura light distribution       shine ring         round wall or ceiling cut-out       integrated shine ring with diffuser         square wall or ceiling cut-out       ifree individual colors 01-29         the supplied jig specifies the cutout dimensions       individual colors: 00 (free of charge), 01-25 (extra         minimum distance (meters) lamp - object       Iuminaire part to be colored (F1)         recessed depth       Iuminaire part to be colored (F2)         ceiling thickness selection       Iuminaire part to be colored (F3)         dimmable DP (phase), DV (0-10V), DD (dali), DS       Iuminaire part to be colored (F5)         included or excluded LED driver/transformer/       color of 3-circuit adaptor         sensor       indirect diffuser         sensor       indirect diffuser         witch able       indirect diffuser         sensor       indirect diffuser

### **IP RATING**

IP20	protected against ingress of solid bodies greater than 12.5mm (finger)
IP33	protected against ingress of solid bodies greater than 2.5mm protected against sprays of water up to 60 degrees from the vertical (rain)
IP40	protected against ingress of solid bodies greater than 1mm (wire) no protection against the ingress of moisture
IP43	protected against ingress of solid bodies greater than 1mm (wire) protected against sprays of water up to 60 degrees from the vertical (rain)
IP44	protected against ingress of solid bodies greater than 1mm (wire) protected against water splashed from all directions
IP54	protected against limited ingress of dust (wet rooms/covered outdoor areas) protected against water splashed from all directions
IP65	protected against ingress of dust protected against jets of water
1966	protected against ingress of dust protected against powerful jets of water or heavy seas
IP67	protected against ingress of dust protected against immersion of water between 15cm - 1m for 30 minutes
IP68	protected against ingress of dust protected against immersion of water under pressure for long periods

#### prote

### **IK RATING**

КО1	protected against 0.14 joules impact (equivalent to 0.25kg mass dropped from 56mm above the surface)
IK02	protected against 0.2 joules impact (equivalent to 0.25kg mass dropped from 80mm above the surface)
КОЗ	protected against 0.35 joules impact (equivalent to 0.25kg mass dropped from 140mm above the surface)
КО4	protected against 0.5 joules impact (equivalent to 0.25kg mass dropped from 200mm above the surface)
КО5	protected against 0.7 joules impact (equivalent to 0.25kg mass dropped from 280mm above the surface)
КОб	protected against 1 joules impact (equivalent to 0.25kg mass dropped from 400mm above the surface)
IK07	protected against 2 joules impact (equivalent to 0.5kg mass dropped from 400mm above the surface)
КОВ	protected against 5 joules impact (equivalent to 1.7kg mass dropped from 300mm above the surface)
1609	protected against 10 joules impact (equivalent to 5.0kg mass dropped from 200mm above the surface)
IK10	protected against 20 joules impact (equivalent to 5.0kg mass dropped from 400mm above the surface)

Available for International specifications by adding 'INT' at the end of the existing Model #. For assistance on 'custom' specifications, contact zteam@zaneen.com.